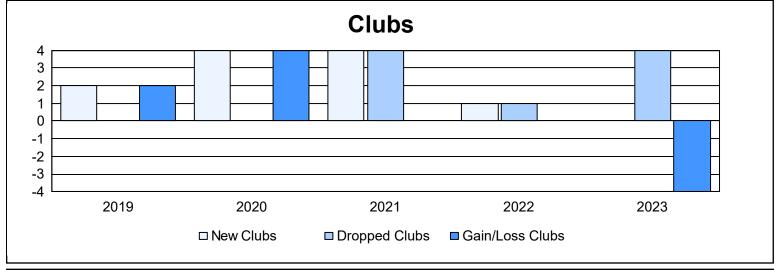
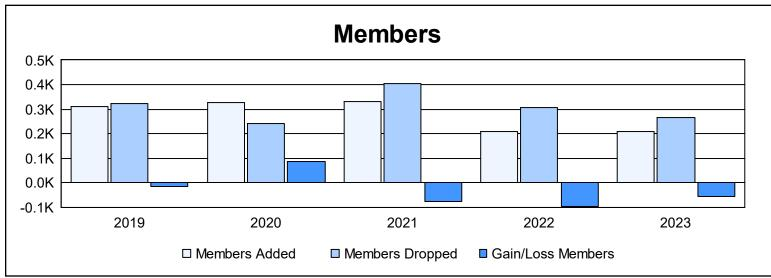
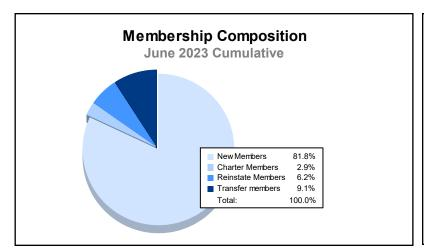
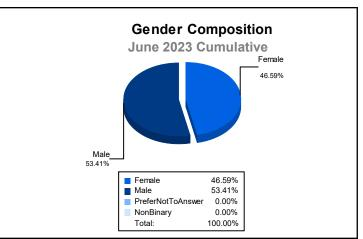
District 21 N As of June 2023 Cumulative

Year	New Clubs	Dropped Clubs	Gain/ Loss Clubs	New Members	Charter Members	Reinstate Members	Transfer Members	Total Member Added	Total Members Dropped	Gain/ Loss Members
2018-2019	2	0	2	222	46	30	11	309	323	-14
2019-2020	4	0	4	138	147	4	36	325	240	85
2020-2021	4	4	0	155	128	16	30	329	406	-77
2021-2022	1	1	0	144	31	14	20	209	305	-96
2022-2023	0	4	-4	171	6	13	19	209	266	-57
Average	2	2	0	166	72	15	23	276	308	-32









MBR0065 Page 2 of 2 5/10/2024 0:29:08PM